**Angka Kelengkapan Asesmen Awal Rawat Inap di ruang Wijaya Kusuma dalam 24 jam sejak  Pasien dinyatakan MRS**

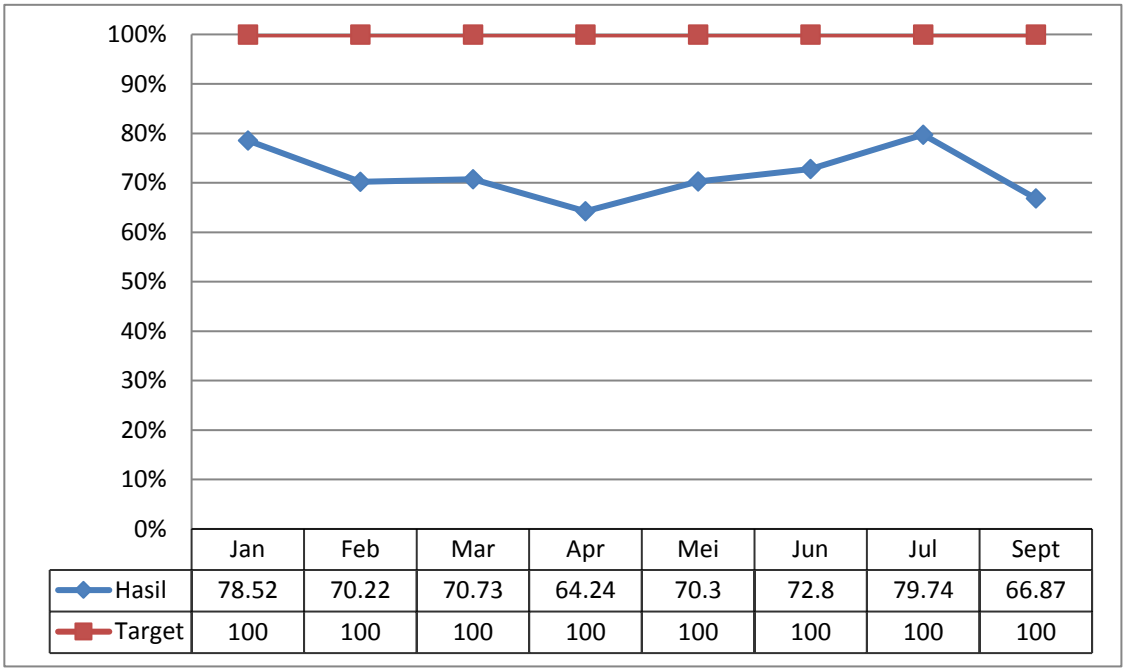


| | Jan | Feb | Mar | Apr | Mei | Jun | Jul | Sept |
|---|---|---|---|---|---|---|---|---|
| Hasil | 78.52 | 70.22 | 70.73 | 64.24 | 70.3 | 72.8 | 79.74 | 66.87 |
| Target | 100 | 100 | 100 | 100 | 100 | 100 | 100 | 100 |

## Ketidaktepatan Waktu Pengambilan Sampel Darah Untuk Pemeriksaan Gula 2 Jam Post-Prandial (2jam PP) tercapai ≤ 3.0 %

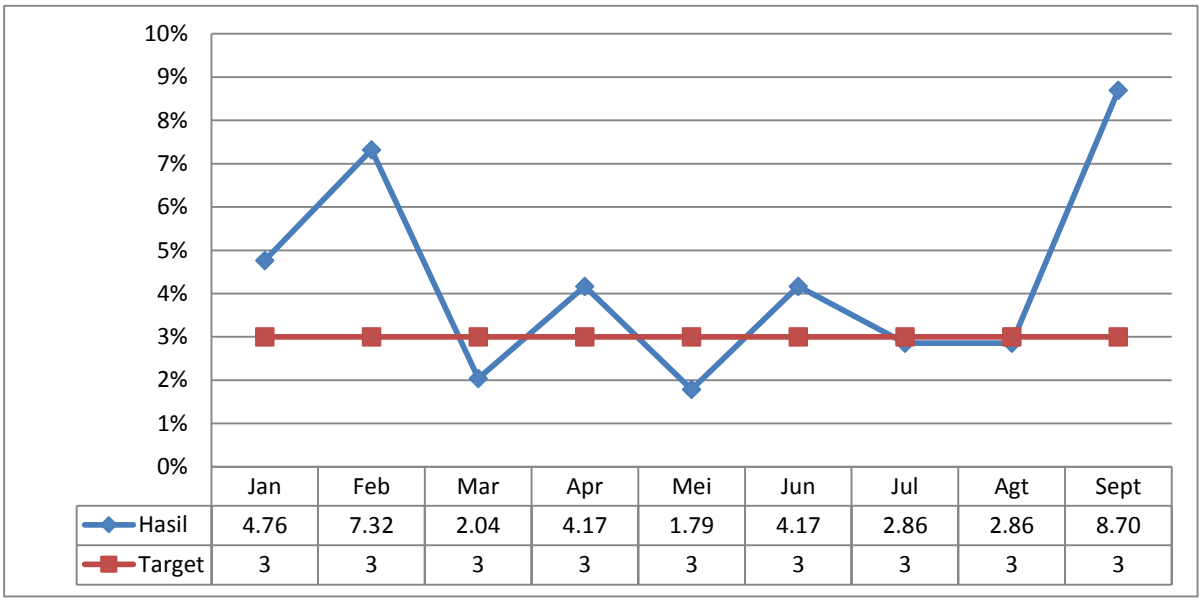


| | Jan | Feb | Mar | Apr | Mei | Jun | Jul | Agt | Sept |
|---|---|---|---|---|---|---|---|---|---|
| Hasil | 4.76 | 7.32 | 2.04 | 4.17 | 1.79 | 4.17 | 2.86 | 2.86 | 8.70 |
| Target | 3 | 3 | 3 | 3 | 3 | 3 | 3 | 3 | 3 |

## Angka Pengulangan Pemeriksaan Foto Polos di Radiologi ≤ 6%

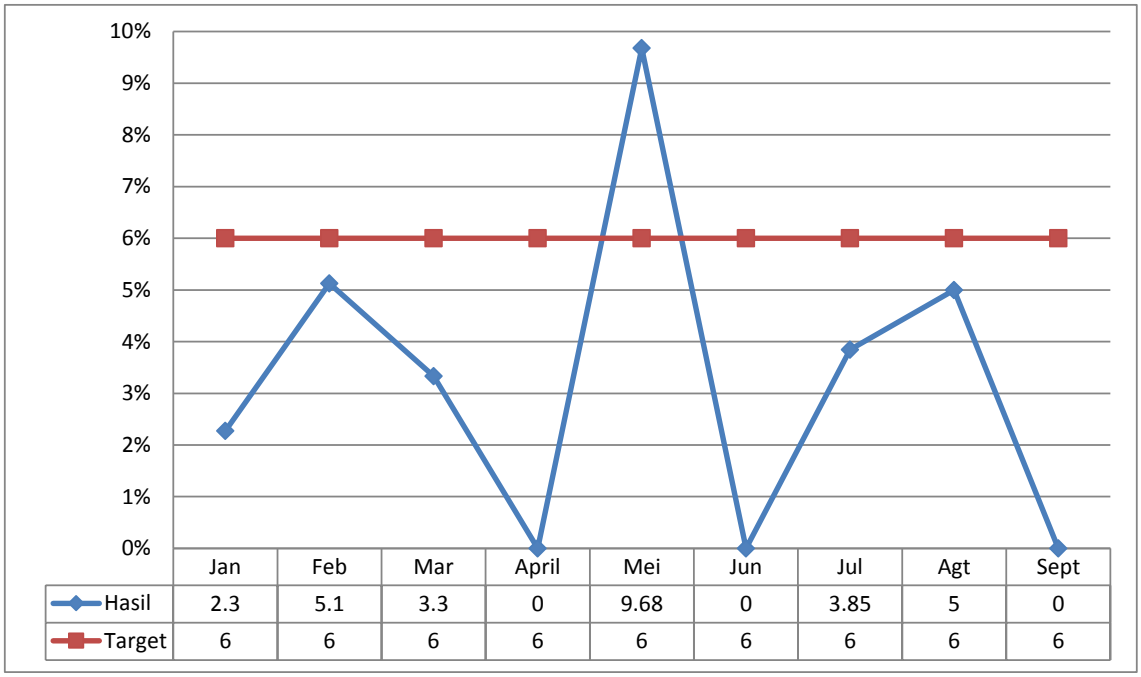


| | Jan | Feb | Mar | April | Mei | Jun | Jul | Agt | Sept |
|---|---|---|---|---|---|---|---|---|---|
| Hasil | 2.3 | 5.1 | 3.3 | 0 | 9.68 | 0 | 3.85 | 5 | 0 |
| Target | 6 | 6 | 6 | 6 | 6 | 6 | 6 | 6 | 6 |

GRAFIK DEMOGRAFI PENYEBARAN SEPULUH BESAR DIAGNOSA
PENYAKIT JIWA BULAN JANUARI - JUNI 2017
JUMLAH DIAGNOSA
1400
1300
1200
1100
1000
900
800
700
600
500
400
300
200
100
0
1285
546
297
252
241
205
139
109
86
Surabaya
Sidoarjo
Gresik
Lamongan
Bangkalan
Mojokerto
Tuban
Jombang
Sampang
Pasuruan
KOTA
F06
F20
F28
F31
F32
F41
F70
F71
F84
F90